

The San Francisco Survey



September 2013

About The San Francisco Survey

- The San Francisco Survey is a project of the Committee on Jobs conducted by EMC Research and Fall Line Analytics. Our goals are to develop an on-going tool to gauge public opinion and to help inform elected officials and interested parties of the public's views on policy issues. The San Francisco Survey uses an open and transparent platform and will release the results of each of the surveys it conducts.
- In addition to providing survey results, the San Francisco Survey will release demographic and voter data on a regular basis to help inform policy discussions in San Francisco.



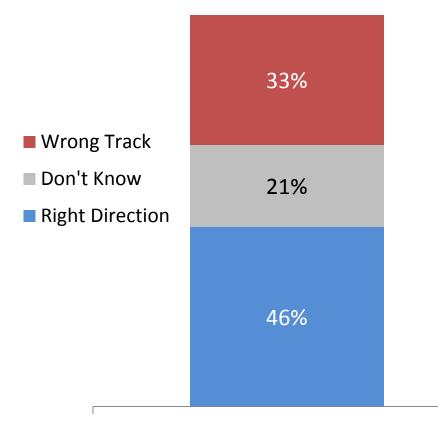
Methodology

- Web Survey of San Francisco Registered Voters
- 553 completed interviews
- Conducted in English and Chinese
- September 10–16, 2013
- Demographics closely match the demographics of registered voters in San Francisco



Right Direction/Wrong Track

Do you think things in San Francisco are generally going in the right direction, or do you feel that things are pretty seriously off on the wrong track?







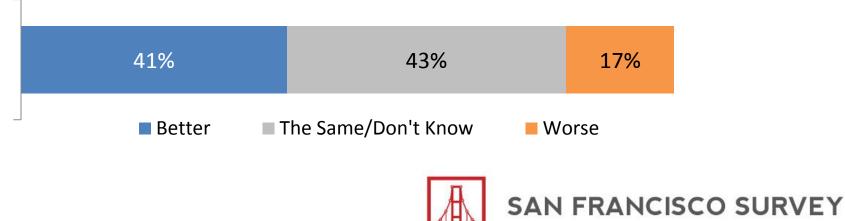
Economic Conditions

5

Would you rate current economic conditions in San Francisco as substantially better, moderately better, the same, moderately worse, or substantially worse than six months ago?



And thinking about the future, how do you expect economic conditions in San Francisco to be six months from now? Would you say substantially better, moderately better, the same, moderately worse, or substantially worse than today?



Top Three Problems In San Francisco

What would you say are the most important problems facing **San Francisco** today? (up to 3 responses accepted)

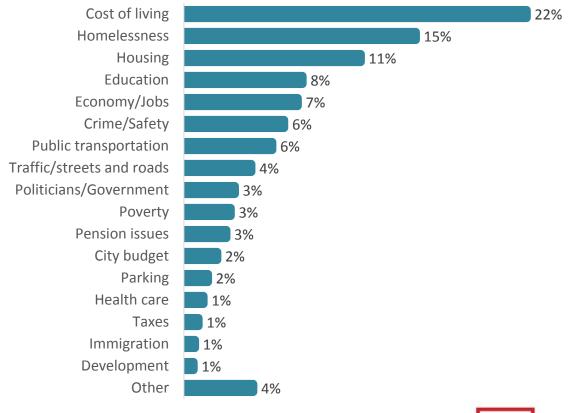
Homelessness 41% Politicians/Government & Parking 12% Public transportation 25% Public transportation 25% Poverty 10% Forme/Safety 20% Crime/Safety 20%



6

Most Important Problem Facing San Francisco


What would you say are the most important problems facing **San Francisco** today? (top ranked response)





Top Three Problems For You and Your Family

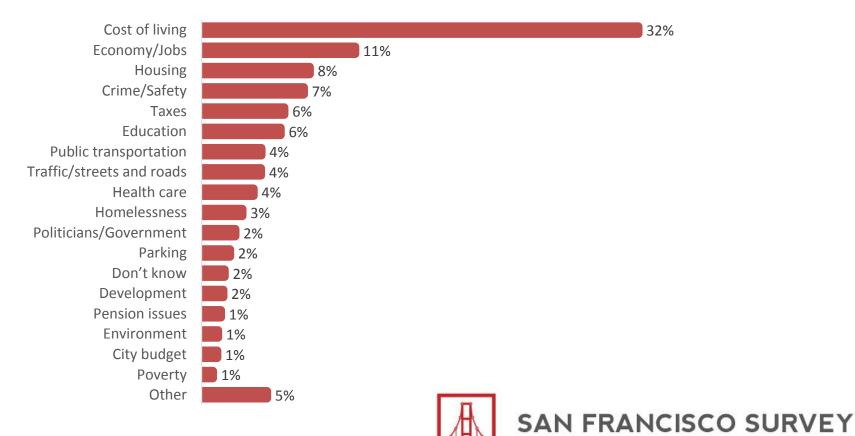
What would you say are the most important problems facing **you and your family** today? (up to 3 responses accepted)





Most Important Problem Facing You and Your Family

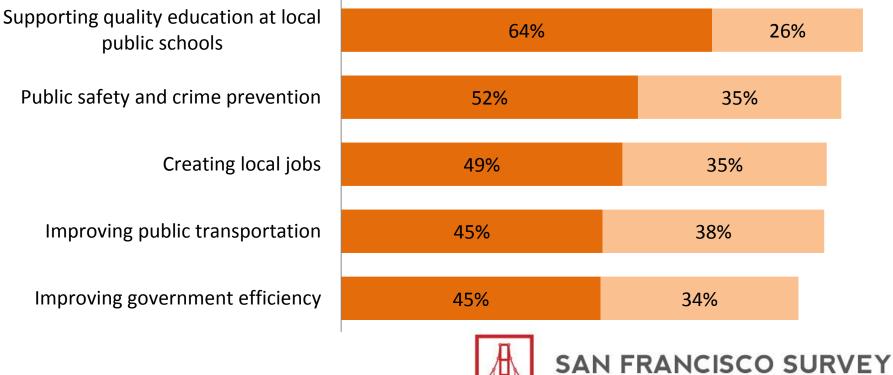
What would you say are the most important problems facing **you and your family** today? (top ranked response)



Priorities

On a scale from 1 to 7, where 1 is not at all important and 7 is extremely important, how important do you feel each of the following should be in San Francisco right now?

Extremely Important (7)
Important (5-6)



10

Priorities, continued

On a scale from 1 to 7, where 1 is not at all important and 7 is extremely important, how important do you feel each of the following should be in San Francisco right now?

Extremely Important (7) Important (5-6) Improving streets and roads 30% 46% Protecting San Francisco residents from 41% 32% increased fees and taxes Building more housing 25% 34% Preventing development in 14% 23% neighborhoods Preventing development downtown 9% 17% SAN FRANCISCO SURVEY

11

San Francisco Attributes

Do you agree or disagree that each of the following describes San Francisco? San Francisco...

is a good place to live		54%	36%	36% 1 <mark>%8%1</mark> 9			
has good parks and open spaces	46	5%	42%	1 <mark>%8% 3</mark> %			
is a good place to work	39%		48%	3% <mark>7%2</mark> %			
is the place I consider my long-term home	5	1%	28%	<mark>3%</mark> 11% 6%			
has a good public transportation system	18%	43%	0 <mark>% 22%</mark>	17%			
_		SAN	FRANCISCO	O SURVEY			

San Francisco Attributes, continued

Do you agree or disagree that each of the following describes San Francisco? San Francisco...

is a good place to raise a family	14% 36%		5%	31%	14%	
is a good place to have a small business	10% 37%			19%	20%	6 14%
makes it too hard for companies to locate here	17%	24%		19%	28%	12%
has good public schools	6%	28%	13%	2	9%	24%
makes it too easy for companies to locate here	5% 17% 18%		35%	6	24%	
has good housing options	2% 18%	1 <mark>%</mark>	38%		42	1%
			SAN	FRAI	NCISCO	SURVEY

San Francisco Attributes, continued

Do you agree or disagree that each of the following describes San Francisco? San Francisco...





San Francisco Attributes, continued

15

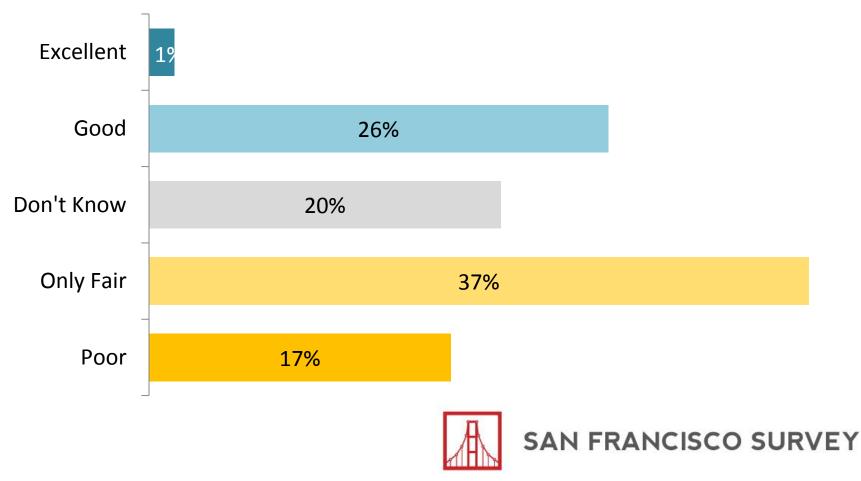
Do you agree or disagree that each of the following describes San Francisco? San Francisco...

good sing ons	Homeowner botions (36%) Other (5.1%)			1% 27% 2 <mark>% 38%</mark>			32%			
has hous optii	Other (64%)	2% 13%	% 1 <mark>%</mark>	37%			47%			
is the place I onsider my long-term home	Homeowner (36%)			63%			22%	<mark>3% 8%</mark> 5%		
is pla consid long	mis the consider to consider (36%) (36%) (36%) (36%) (36%) (36%) (36%) (36%) (36%) (36%) (36%) (36%) (36%) (36%) (36%) (36%) (36%) (36%) (36%) (36%) (36%) (36%) (36%) (36%) (36%) (36%) (36%) (36%) (36%) (36%) (36%) (36%) (36%) (36%) (36%) (36%) (36%) (36%) (36%) (36%) (36%) (36%) (36%) (36%) (36%) (36%) (36%) (36%) (36%) (36%) (36%) (36%) (36%) (36%) (36%) (36%) (36%) (36%) (36%) (36%) (36%) (36%) (36\%) (36\%) (36\%) (36\%) (36\%) (36\%) (36\%) (36\%) (36\%) (36\%) (36\%) (36\%) (36\%) (36\%) (36\%) (36\%) (36\%) (36\%) (36\%) (36\%) (36\%) (36\%) (36\%) (36\%) (36\%) (36\%) (36\%) (36\%) (36\%) (36\%) (36\%) (36\%) (36\%) (36\%) (36\%) (36\%) (36\%) (36\%) (36\%) (36\%) (36\%) (36\%) (36\%) (36\%) (36\%) (36\%) (36\%) (36\%) (36\%) (36\%) (36\%) (36\%) (36\%) (36\%) (36\%) (36\%) (36\%) (36\%) (36\%) (36\%) (36\%) (36\%) (36\%) (36\%) (36\%) (36\%) (36\%) (36\%) (36\%) (36\%) (36\%) (36\%) (36\%) (36\%) (36\%) (36\%) (36\%) (36\%) (36\%) (36\%) (36\%) (36\%) (36\%) (36\%) (36\%) (36\%) (36\%) (36\%) (36\%) (36\%) (36\%) (36\%) (36\%) (36\%) (36\%) (36\%) (36\%) (36\%) (36\%) (36\%) (36\%) (36\%) (36\%) (36\%) (36\%) (36\%) (36\%) (36\%) (36\%) (36\%) (36\%) (36\%) (36\%) (36\%) (36\%) (36\%) (36\%) (36\%) (36\%) (36\%) (36\%) (36\%) (36\%) (36\%) (36\%) (36\%) (36\%) (36\%) (36\%) (36\%) (36\%) (36\%) (36\%) (36\%) (36\%) (36\%) (36\%) (36\%) (36\%) (36\%) (36\%) (36\%) (36\%) (36\%) (36\%) (36\%) (36\%) (36\%) (36\%) (36\%) (36\%) (36\%) (36\%) (36\%) (36\%) (36\%) (36\%) (36\%) (36\%) (36\%) (36\%) (36\%) (36\%) (36\%) (36\%) (36\%) (36\%) (36\%) (36\%) (36\%) (36\%) (36\%) (36\%) (36\%) (36\%) (36\%) (36\%) (36\%) (36\%) (36\%) (36\%) (36\%) (36\%) (36\%) (36\%) (36\%) (36\%) (36\%) (36\%) (36\%) (36\%) (36\%) (36\%) (36\%) (36\%) (36\%) (36\%) (36\%) (36\%) (36\%) (36\%) (36\%) (36\%) (36\%) (36\%) (36\%) (36\%) (36\%) (36\%) (36\%) (36\%) (36\%) (36\%) (36\%) (36\%) (36\%) (36\%) (36\%) (36\%) (36\%) (36\%) (36\%) (36\%) (36\%) (36\%) (36\%) (36\%) (36\%) (36\%) (36\%) (36\%) (36\%) (36\%) (36\%) (36\%) (36\%) (36\%) (36\%) (36\%) (36\%) (36\%) (36\%) (36\%) (36\%) (36\%) (36\%) (36\%) (36\%) (36\%) (36\%) (36\%) (36\%) (36\%) (36\%) (36\%) (36\%) (36\%) (36\%) (36\%) (36\%) (36\%) (36\%) (36\%) (36\%) (36\%) (36\%) (36\%) (36\%) (36\%) (36\%) (36\%) (36\%) (36\%) (36\%) (45%			31%	<mark>3%</mark>	14% 7%		
r good to live	Homeowner - (36%)			54%			34%	0 <mark>% 10% 1</mark> 9		
Other .: <u>is</u> .: (64%)		53%					38%	1 <mark>%7%1</mark> 9		



Job Rating – Board of Supervisors

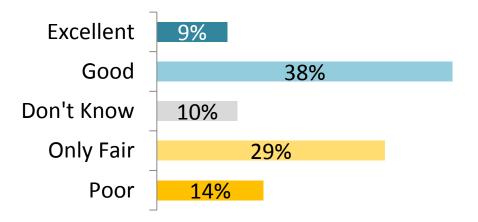
How would you rate the job the Board of Supervisors is doing?



Mayor Ed Lee



How would you rate the job Mayor Ed Lee is doing?

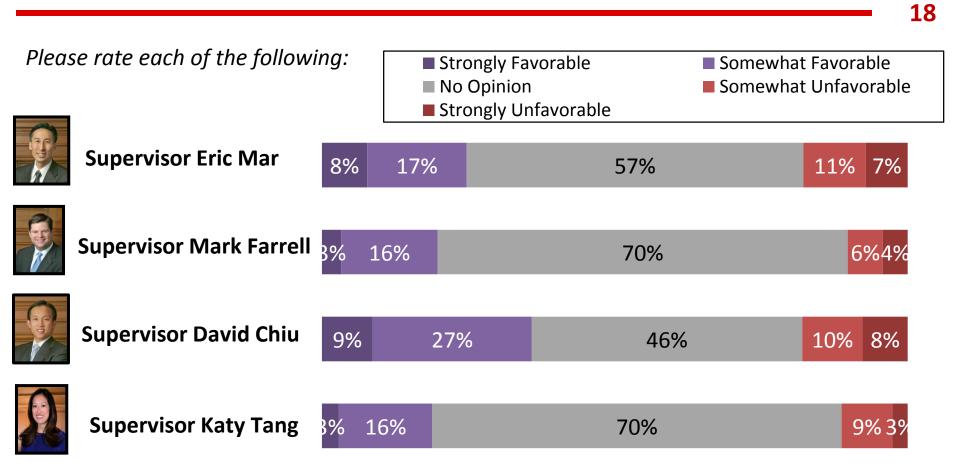


Please rate Mayor Ed Lee.

07		 Somewhat F Strongly Unf 		No Opinion	
15%	37	%	19%	18%	11%



Supervisor Ratings

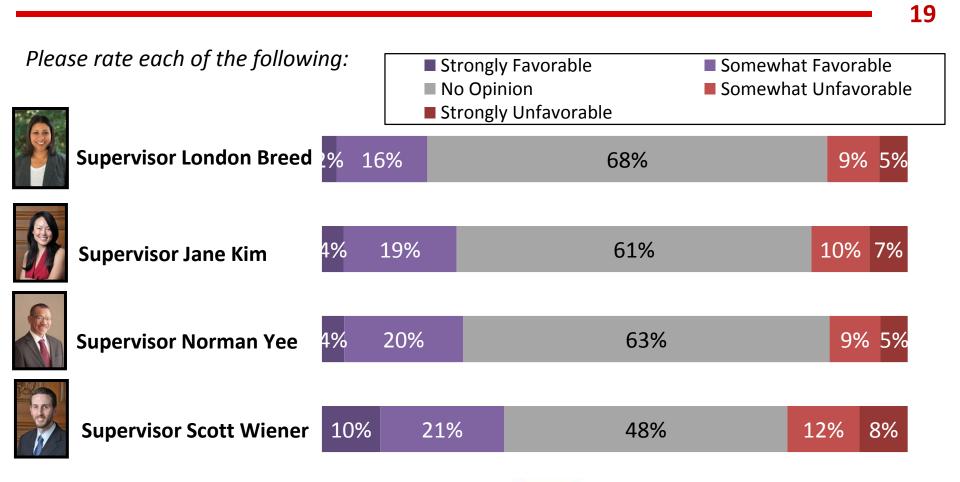


Notes: Survey included only names, not pictures.

There was no separate response for unfamiliar or never heard, only a "no opinion" response was available.



Supervisor Ratings, continued

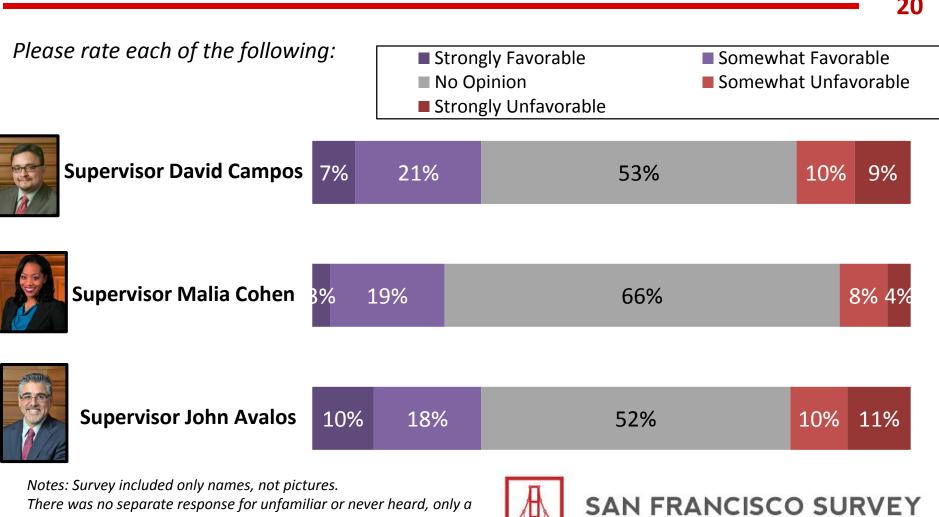


Notes: Survey included only names, not pictures.

There was no separate response for unfamiliar or never heard, only a "no opinion" response was available.



Supervisor Ratings, continued



There was no separate response for unfamiliar or never heard, only a "no opinion" response was available.



News Sources

21

Thinking about where you get your local San Francisco news and information, how often do you:

Frequently Sometimes	Don't Kn	sionally	ly Almost Never				
Read news on other local news websites	38	38%		26%	0 <mark>% 20%</mark>		15%
Read the San Francisco Chronicle either online or in print	359	35%		25%		0%	19%
Listen to local radio news	32%	,)	2	23% 1 <mark>9</mark>	6 19%		25%
Watch local television news	369	36%		16% 0 <mark>%</mark>	17%		0%
Read local news blogs	17%	17% 20% 1 <mark>%</mark>		23%		39%	
Follow discussions on social networking websites	20%	17%	2%	19%	43%		
Read the San Francisco Examiner either online or in print	16%	20%	1%	19%	44%		
Read the Bay Guardian either online or in print	7% 19%	5 2 <mark>%</mark>	22%		51%		



Contacts



Ruth Bernstein ruth@emcresearch.com 510.550.8922



David Latterman dlatterman@flanalytics.com (415.407.8256



info@thesanfranciscosurvey.com Twitter: @SanFranciscoSu1